





INTRODUCTION TO INTERACTION DESIGN

Lecture 18
Elements of User Interface

Prof. Sonal Atreya



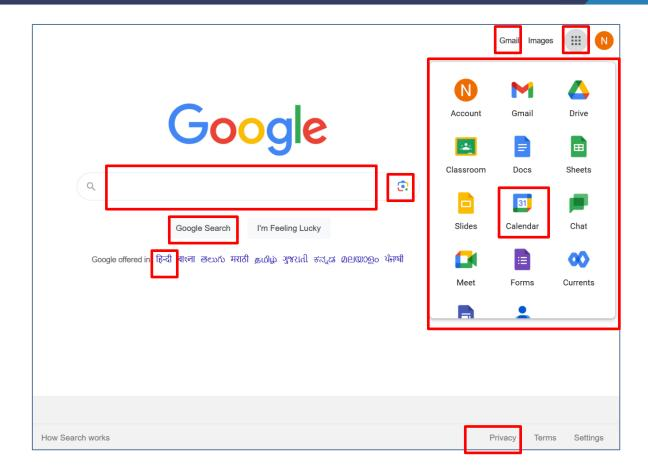
Elements of User Interface

















Components of User Interfaces

- Button
- Menus
- Icons
- Progress Indicators
- Accordions
- Navigation Bars
- Tabs

- Radio Buttons
- Check Boxes
- Modals
- Text Fields
- Date Pickers

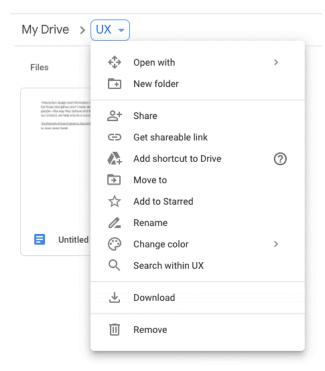
and more

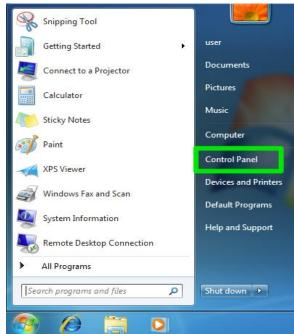






Menu





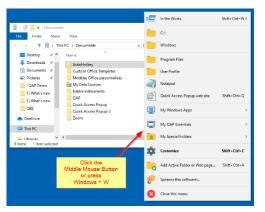


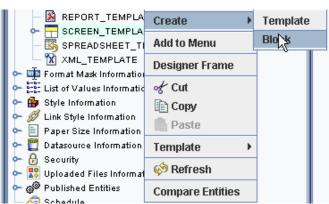












Source: Google images

POP-UP MENU

CASCADING MENU

Few different types of menus:

Pop-up menu
Graphical drop-down menu
Cascading menu
Pull-down menu
Moving bar menu
Tear-off menu

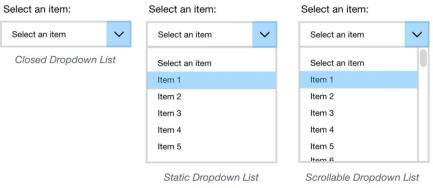






DROP- DOWN LISTS

- In their simplest form, dropdown lists contain four main parts: a container box, a downward-facing arrow button, a list of items, and a label.
- Users can click on the down-arrow to display a list of mutually-exclusive items from which they can select only one.
- With dropdown lists, the selected option or default value remains visible in the container box, while the other list items appear only after clicking on the downarrow.





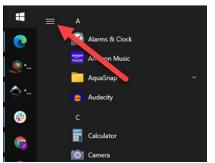


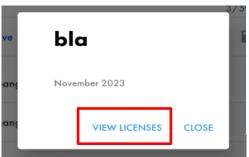





BUTTONS

- A button is an interactive element that enables to get the expected interactive feedback from the system following a particular command.
- Basically, a button is a control that allows a user to directly communicate with the digital product and send the necessary commands to achieve a particular goal.

















1. Make Sure it Stays Top of Mind





3. Showcase Opportunities



A call-to-action (CTA)

2. Emphasize the Primary Conversion







Icons

Small graphical representation of a program, feature, or file.

An icon can resonate with a real-life object like a lock to denote that it will unlock and lock the particular feature of an application

























































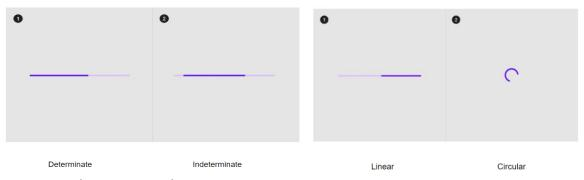


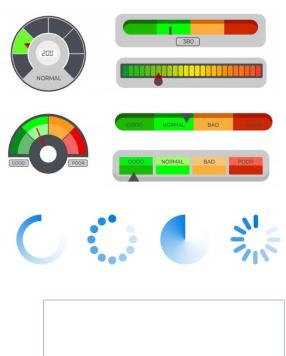


PROGRESS INDICATORS AND METERS

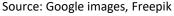
A progress indicator is a way of informing the user of the system status and provide immediate feedback.

Meters are visual representations of a quantity or an achievement. Their progress is determined by user actions, rather than system actions.













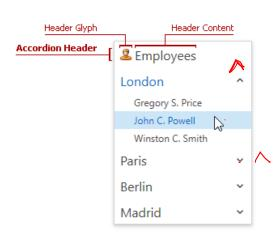


ACCORDION

An accordion is a menu composed of vertically stacked headers that reveal more details when triggered (often by a mouse click).

ACCORDION UI

Headers: They contain section titles. These are meant to be brief but descriptive enough to indicate what the reader can expect to learn more about by clicking.





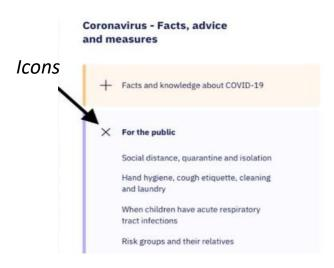







Panels: Panels are sections of content associated with each header. By default, panels are typically hidden and revealed when a user clicks on a header or icon in the menu.

Icons: Icons, which typically appear to the left or right of the section titles, indicate there's more content available if clicked.








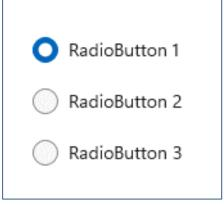


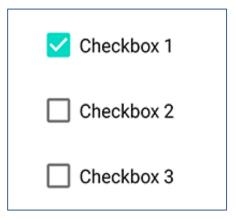




Switches, Radio Buttons & Checkboxes





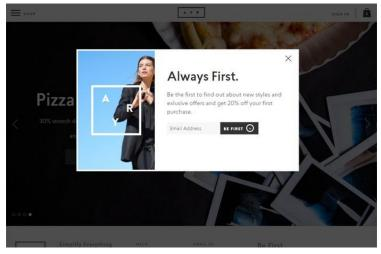




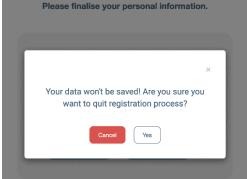




Modal windows















Text Fields

Inactive	Focused	
Label Helper text	Placeholder text Helper text	Email address user@adobe.com Password
Activated Label — Input text Helper text	Input text Helper text	Job title (optional) Designer, lawyer, etc.
Label	Disabled Input text Helper text	

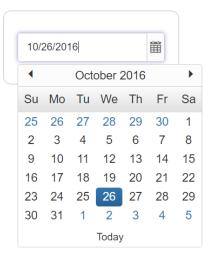






Date Pickers

						Departur	re 🗸		Return 🗸			Travellers	
∄ 281	May 2	3 -	В	ook ro	ound t	rip for g	reat sav	ings					
May 2023						June 2023				\rightarrow			
Su	Мо	Tu	We	Th	Fr	Sa	Su	Мо	Tu	We	Th	Fr	Sa
	1	2		4		6					1 ₹9,734	2 ₹9,698	3 ₹9,734
7			10	11	12	13	4 ₹8,984	5 ₹7,953	6 ₹6,691	7 ₹5,986	8 ₹5,986	9 ₹5,986	10 ₹7,626
14	15	16	17	18	19	20	11 ₹5,986	12 ₹5,986	13 ₹5,236	14 ₹5,236	15 ₹ 5,236	16 ₹5,986	17 ₹5,236
21	22	23	24	25	26	27 ₹ 24,508	18 ₹6,006	19 ₹5,236	20 ₹5,236	21 ₹5,236	22 ₹5,236	23 ₹6,006	24 ₹5,236
28 ₹19,205	29 ₹14,141	30 ₹13.328	31 ₹11.130				25 ₹5,236	26 ₹5,235	27 ₹5,235	28 ₹5,235	29 ₹5.235	30 ₹5,235	









Thank You





